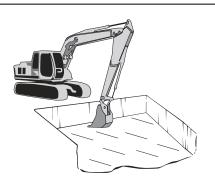
ECORAIN DETENTION & EXFILTRATION TANK INSTALLATION GUIDE*

Step 1 Excavate Trench Larger than Specified Tank Size, per Engineered Detail



Step 2
Compact Base to 35 psi

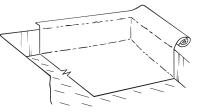


Step 3Add **Sand** or Free
Drainage Material* to
Base, Compact and Level
with a Straight Edge



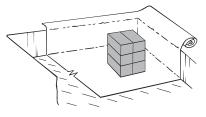
Step 4

Lay Geotextile Material in Bottom and on Sides of Trench, Enough to Fully Wrap Tank, with 12" Seam Overlaps

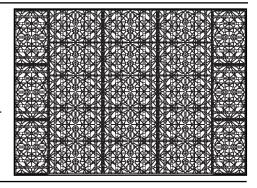


Step 5

Install Tanks upright for Maximum Strength and per the Warranty: Half Tank - ...79' High Single Tank - 1.48' High

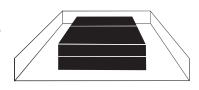


Step 6Orient Tanks
Lengthwise
along Perimeter



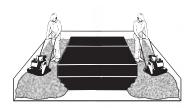
Step 7

Cover EcoRain Tanks with Geotextile Material -Wrap Tight, Cut Away Excess Folds, Overlap and/or Seal Joints with Tape



Step 8

Backfill Sides with Sandy Fill in maximum 12" Layers -Compacting Each Layer at least 95%



Step 9

Backfill over Top with 12" sandy backfill free of rocks, stiff roots, or debris - Compact with Lightweight Equipment



Correct

Do Not Drop Fill from High Up



Step 10

Finish Backfill per Engineered Detail

Minimum 18" Top Cover for Pedestrian Use

Minimum 24" Top Cover for Vehicle Use – Layer Biaxial Geogrid 12" Above EcoRain Tanks & Extending 3' beyond Edges of EcoRain Tank or as per Engineer Detail.

*Email contact@ecoraintank.com to request full specifications and submittal installation instructions

FOR USA AND CANADA

Telephone: 818 501 0424 Fax: 818 501 0713 EcoRain Systems of America Inc. 12400 Ventura Blvd #167 Studio City, CA 91604 contact@ecoraintank.com www.ecoraintank.com



Disclaimer: All information provided in this publication is correct to the best knowledge of the company and is given out in good faith. This information is intended only as a general guide, no responsibility can be accepted for any errors, omissions or incorrect assumptions. As each project is unique and as EcoRain Tank Systems and its distributors and agents worldwide have no direct control over the methods employed by the user in specifying, installing or supervising of its products hence no responsibility is accepted by EcoRain Tank Systems and its distributors and agents worldwide. Users should satisfy themselves as to the sustainability of the product for their purpose.